

OIMAIN STREET LIVING LONDON 0-0-01-001 LAYOUT LAB

September 2024

01 Main Street

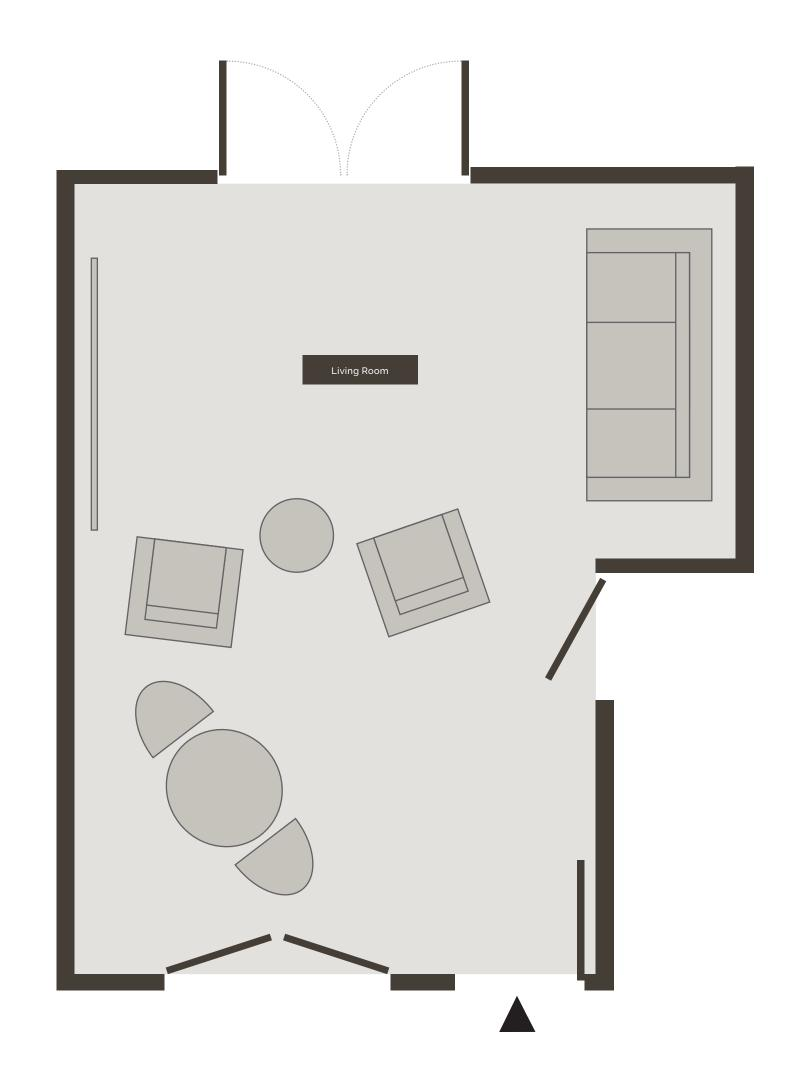
Brief

Existing Living Space

The design is for a living room in a 3-storey terraced house. The area is spacious but cold and lacking natural light. The living room is accessed via a door directly through a straight corridor from the main entrance and is sandwiched in between the kitchen and a rear garden extension. The use of the rear extension is yet to be defined but the resident intends to frequently host guests and provide a multifunctional space. The main living room needs to be cosy and feel warm when home alone but also welcoming to guests with a defined space for 1-1 coffee meetings at a small table. The space needs to remain flexible for potential change of use and needs in the near future.

Design requirements

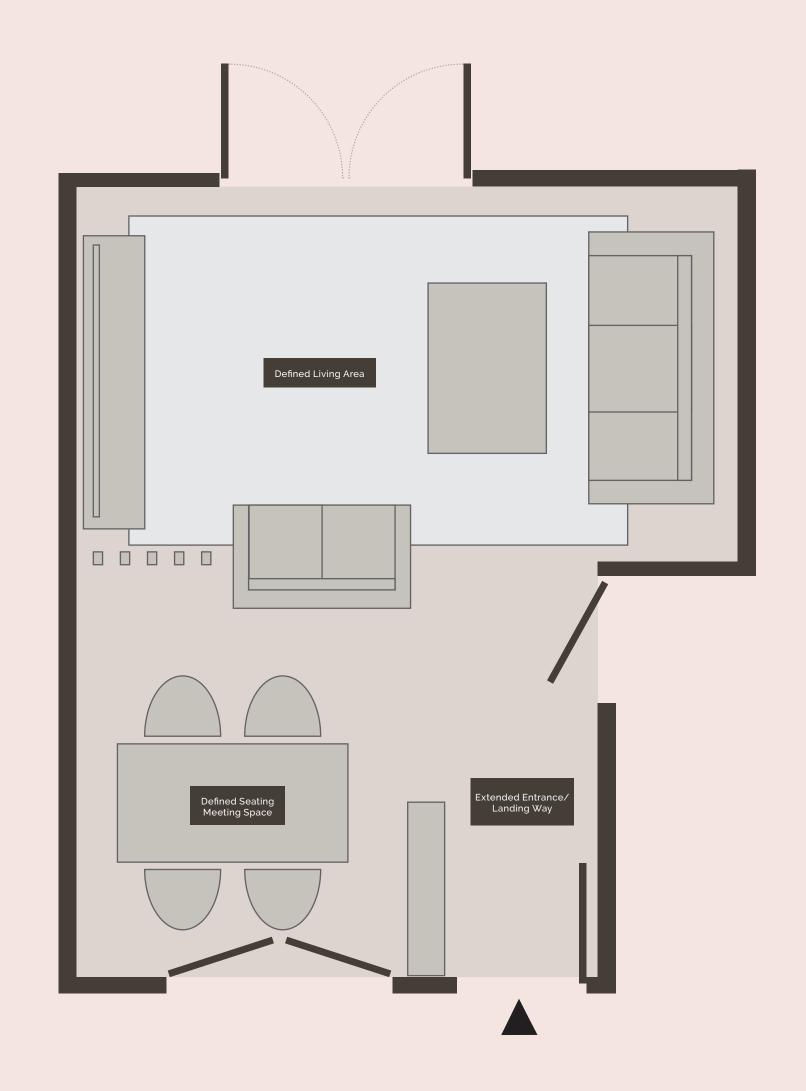
- Small table with chairs in defined space
- Lighting solutions to address lack of natural light
- New furniture
- No heavy structural work but appetite for light superficial interventions
- Colourful scheme
- "Minimal" and "Clean" quality design
- Budget undefined



Project Brief

Living Space Layout Lab

- The room has been zoned into three sections; living, dining/meeting and entrance way
- A large rug is used to anchor the living area space.
- Purchasing a second sofa closes the lving zone more definitively without placing a wall and hard furniture.
- The TV is complimented with a solid console furniture piece. Ensure the rug runs underneath the front legs at a mnimum
- As there is no real entry way from the front entrance door to the living room, a small low level table is used to simultaneously zone of the dining area and extend the corridor into the living room, providing a landing zone for dropping keys etc.
- Purhcasing a dining table creates a flexible space that can be used for both hosting guests, wokring from a laptop and for dinner time.
- Consider wall length drapery on the conservatory door side to have flexibility of openess and closedness to the conservatory space.



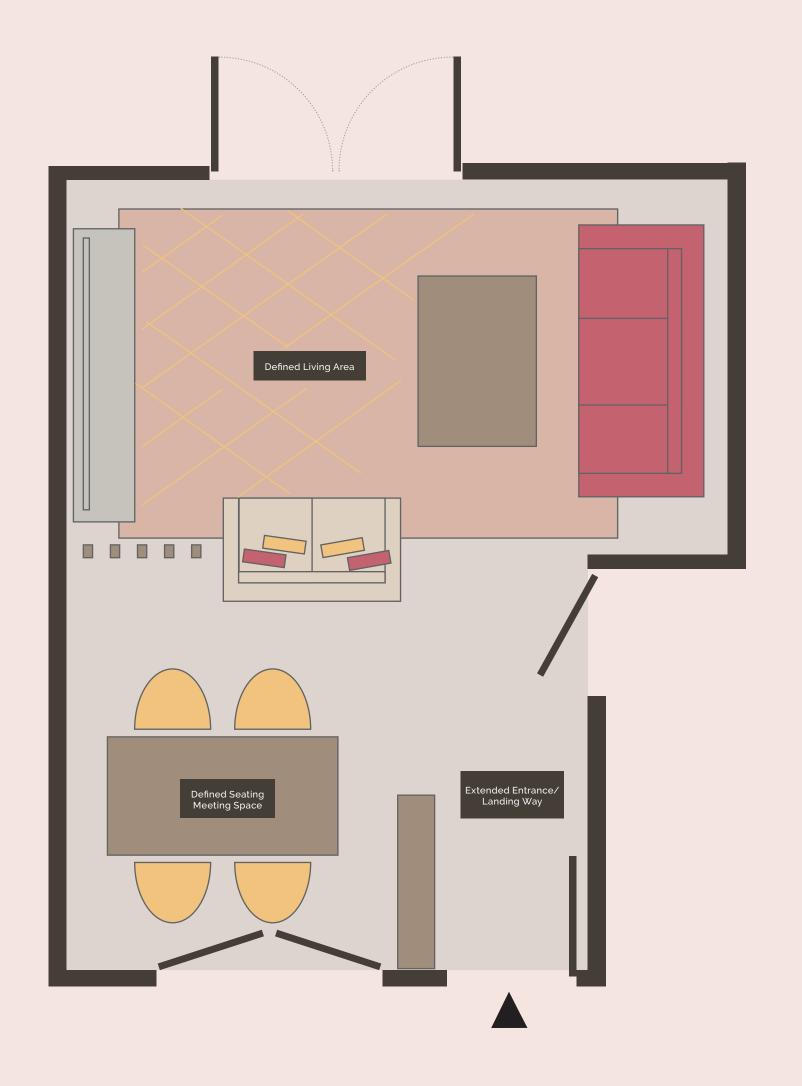
Project

Colour Palette

Design Style [Complimentary]

 Overall monochromatic base colour scheme utilises different shades of the same colour iis complimented pops of colour filtered around the space.





Project - [Modern Minimalist]

Moodboard



Lighting - Use warm lighting kelvin 2700 overhead with lots of smaller lamp sources around



Textures - Use soft textiles in curtains and cushions to soften the ambiance whilst maintaining the minimalist aesthetic













Rug - Make sure the rug is large enough to get all furniture legs on. This will anchor the space

Project

Curated Shopping Links







Pocket Friendly

- furniturewebsite.com
- rugswebsite.com
- lightingswebsite.co.uk
- decorationswebsite.co.uk
- furniturewebsite.com
- rugswebsite.com
- lightingswebsite.co.uk
- decorationswebsite.co.uk
- furniturewebsite.com
- rugswebsite.com
- lightingswebsite.co.uk
- decorationswebsite.co.uk



Mid-Range

- furniturewebsite.com
- rugswebsite.com
- lightingswebsite.co.uk
- decorationswebsite.co.uk
- furniturewebsite.com
- rugswebsite.com
- lightingswebsite.co.uk
- decorationswebsite.co.uk
- furniturewebsite.com
- rugswebsite.com
- lightingswebsite.co.uk
- decorationswebsite.co.uk



Premium

- furniturewebsite.com
- rugswebsite.com
- · lightingswebsite.co.uk
- decorationswebsite.co.uk
- furniturewebsite.com
- rugswebsite.com
- · lightingswebsite.co.uk
- decorationswebsite.co.uk
- furniturewebsite.com
- rugswebsite.com
- · lightingswebsite.co.uk
- decorationswebsite.co.uk

Project Address
AKOKO Store Discount Code: XXXXXXXX

